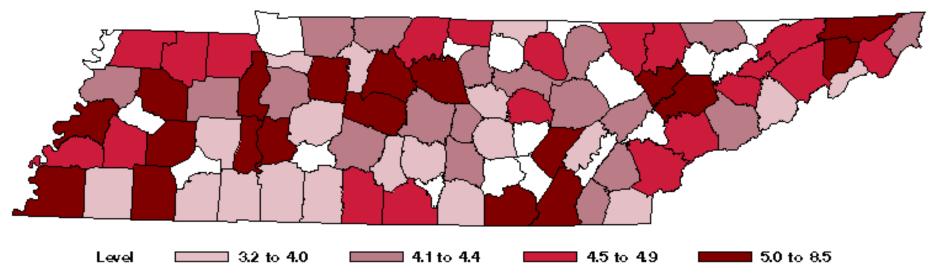
The following information was selected from the Health Information Tennessee (HIT) database, a partnership of the Tennessee Department of Health (TDH) and The University of Tennessee Community Health Research Group (UTK CHRG).

The information chosen compares Memphis health and mortality information to state and Davidson county data.

The HIT site address is: http://hitspot.utk.edu/~chrg/hit/index.htm

HOSPITALS, TENNESSEE Average Length of Stay in Days

1995 Statewide Value: 5.3



1997 Estimation Method

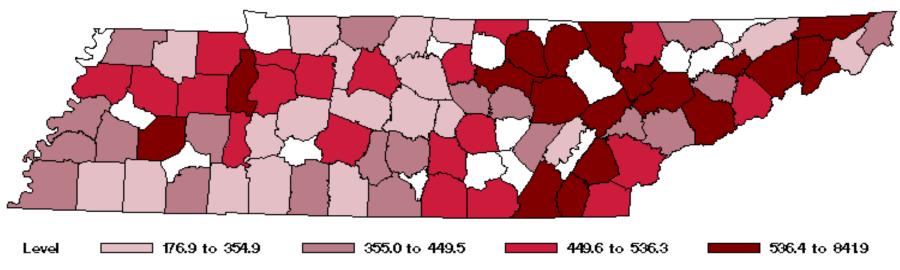
^{*}The numbers below the map represent the range of rates for that color.

^{*}Counties shaded white indicates no occurrence

^{*}Shading is based on quartiles. Intervals may appear to overlap due to rounding.

HOSPITALS, TENNESSEE ER Visits per 1,000 Population

1995 Statewide Value: 456.1



1997 Estimation Method

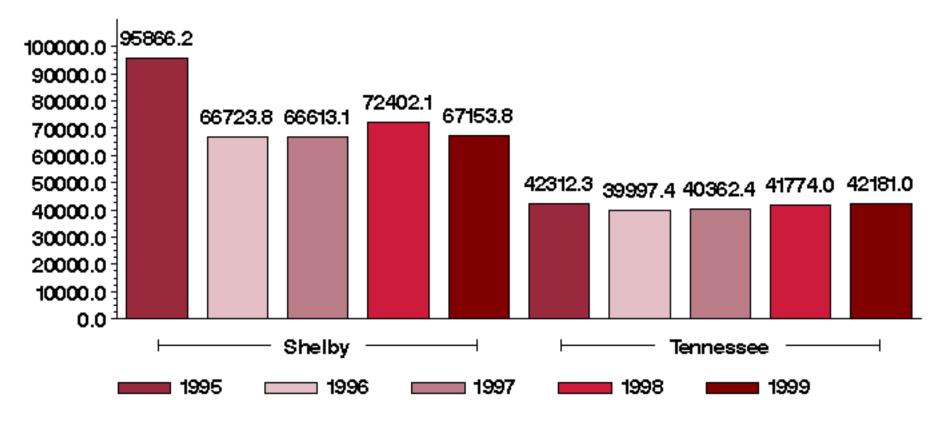
^{*}The numbers below the map represent the range of rates for that color.

^{*}Counties shaded white indicates no occurrence

^{*}Shading is based on quartiles. Intervals may appear to overlap due to rounding.

HOSPITALS, TENNESSEE Population per Hospital

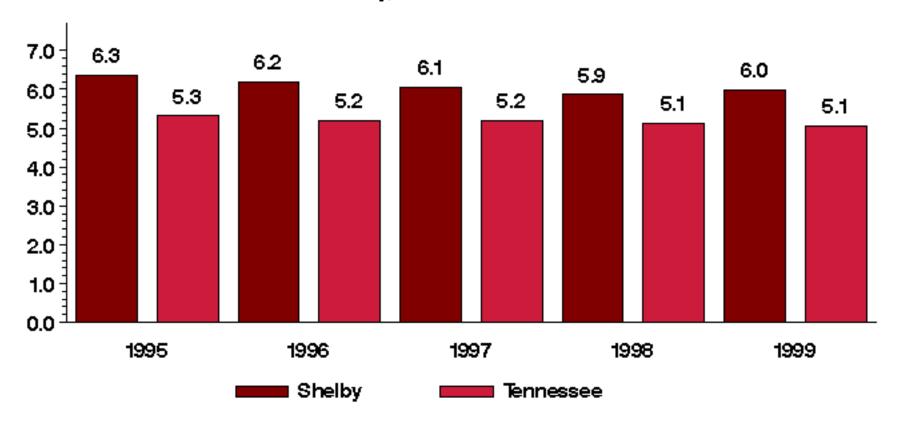
Shelby, 1995 to 1999



1997 Estimation Method

HOSPITALS, TENNESSEE Average Length of Stay in Days

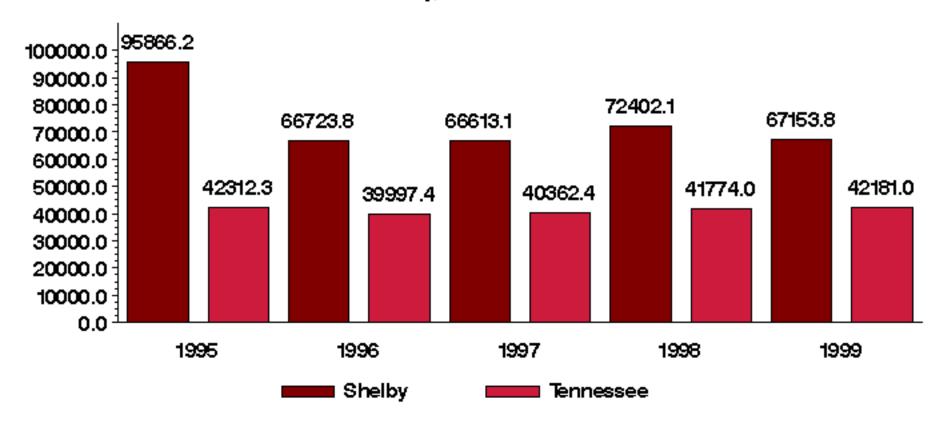
Shelby, 1995 to 1999



1997 Estimation Method

HOSPITALS, TENNESSEE Population per Hospital

Shelby, 1995 to 1999



1997 Estimation Method

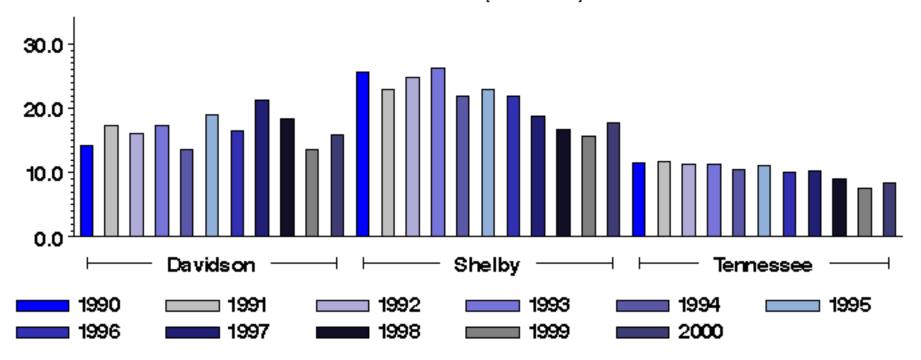
MORTALITY, TENNESSEE

Deaths Per 100,000

Shelby and Davidson, 1990 to 2000

Includes: Race= All, Sex= Both, Ages= < 1-85+

Cause= Assault (Homicide)

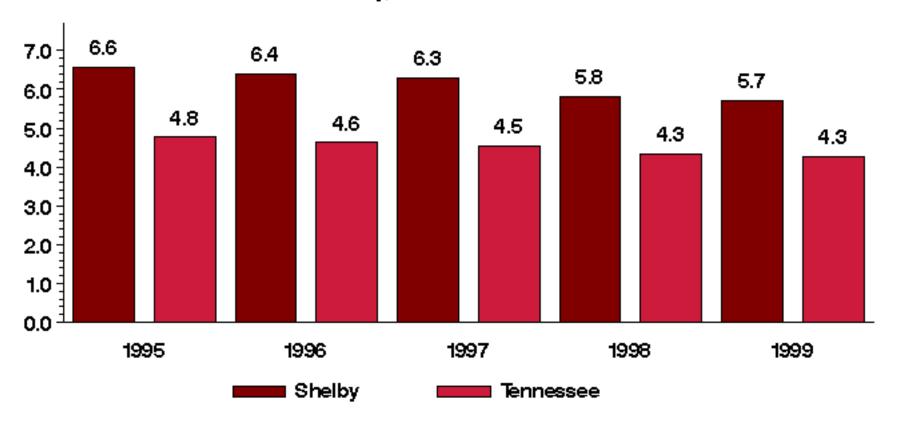


1997 Estimation Method

Source: Death Certificate Data, Tennessee Department of Health

HOSPITALS, TENNESSEE Licensed Beds per 1,000 Population

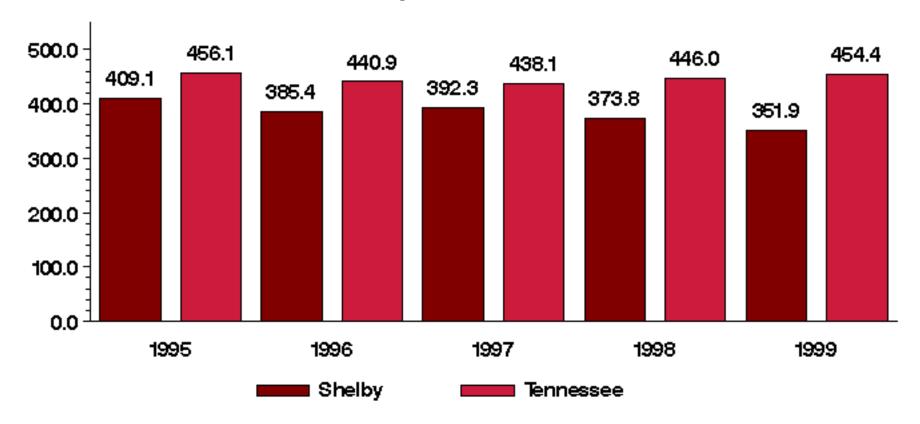
Shelby, 1995 to 1999



1997 Estimation Method

HOSPITALS, TENNESSEE ER Visits per 1,000 Population

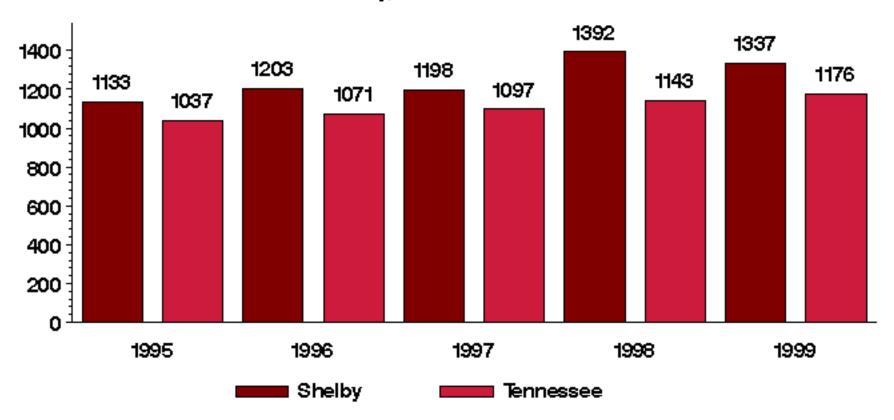
Shelby, 1995 to 1999



1997 Estimation Method

HOSPITALS, TENNESSEE Operating Costs per Adj. Inpatient Day

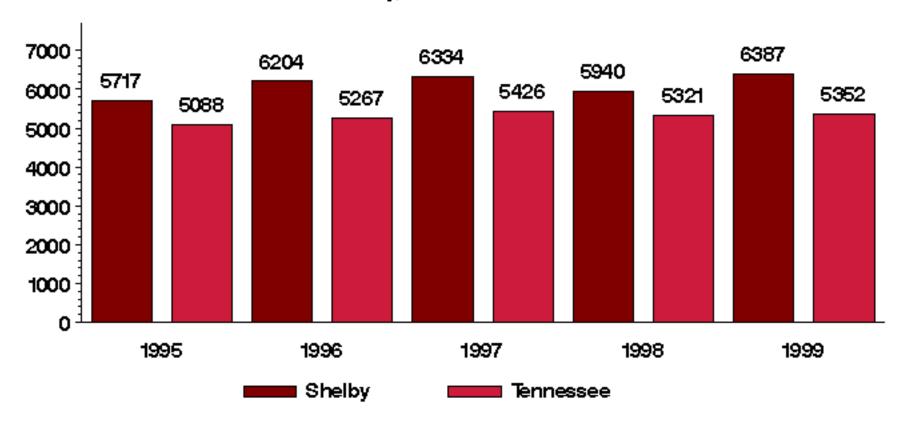
Shelby, 1995 to 1999



1997 Estimation Method

HOSPITALS, TENNESSEE Net Revenue per Hospital Admission

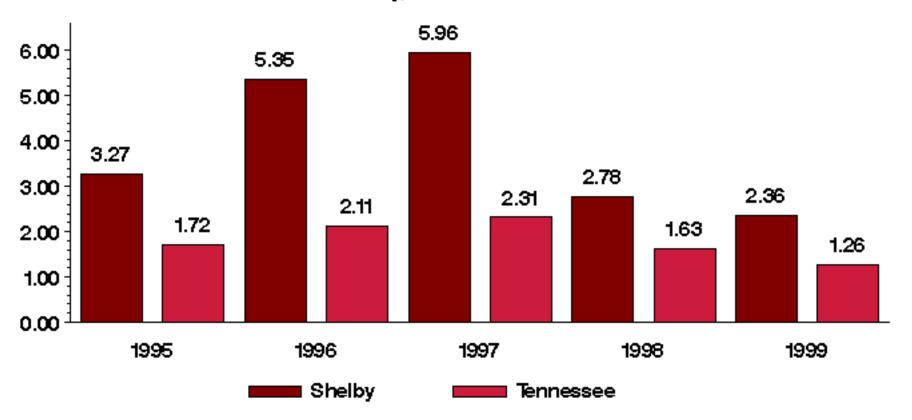
Shelby, 1995 to 1999



1997 Estimation Method

HOSPITALS, TENNESSEE Charity Care as a Percentage of Charges

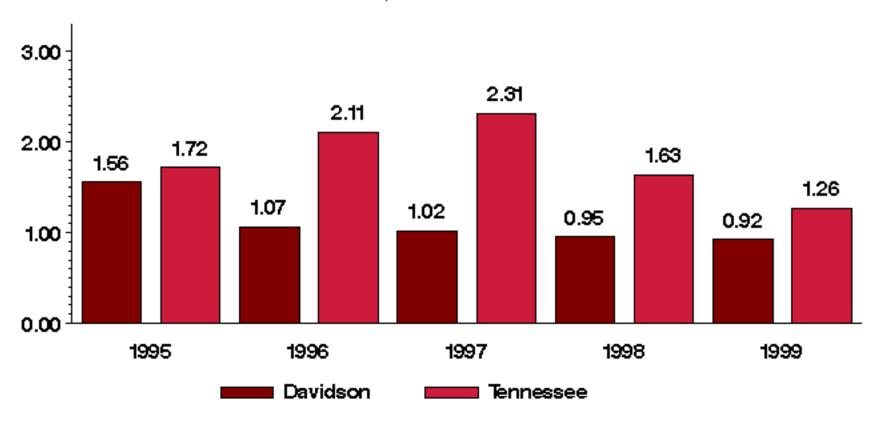
Shelby, 1995 to 1999



1997 Estimation Method

HOSPITALS, TENNESSEE Charity Care as a Percentage of Charges

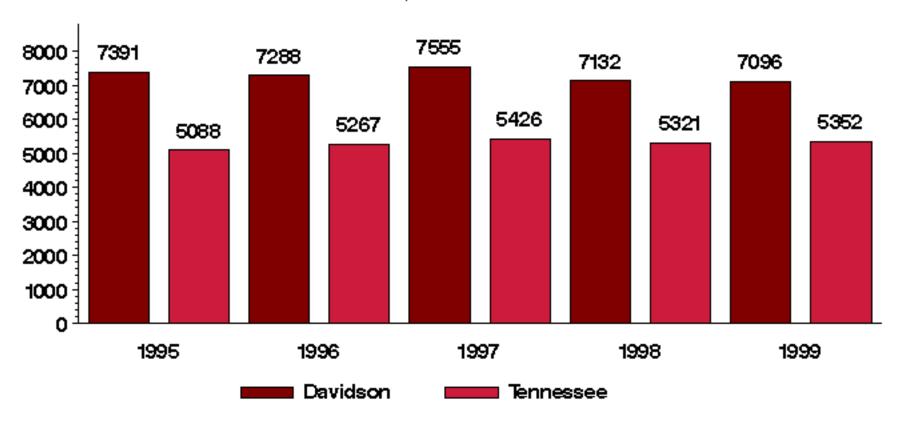
Davidson, 1995 to 1999



1997 Estimation Method

HOSPITALS, TENNESSEE Net Revenue per Hospital Admission

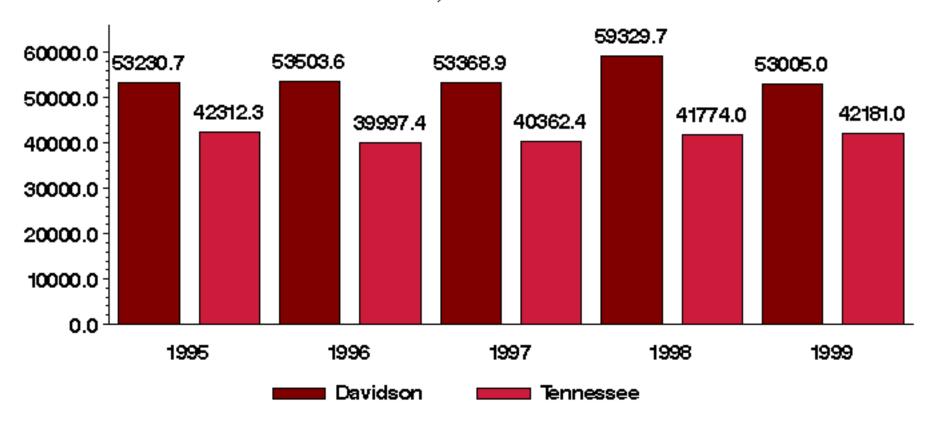
Davidson, 1995 to 1999



1997 Estimation Method

HOSPITALS, TENNESSEE Population per Hospital

Davidson, 1995 to 1999



1997 Estimation Method

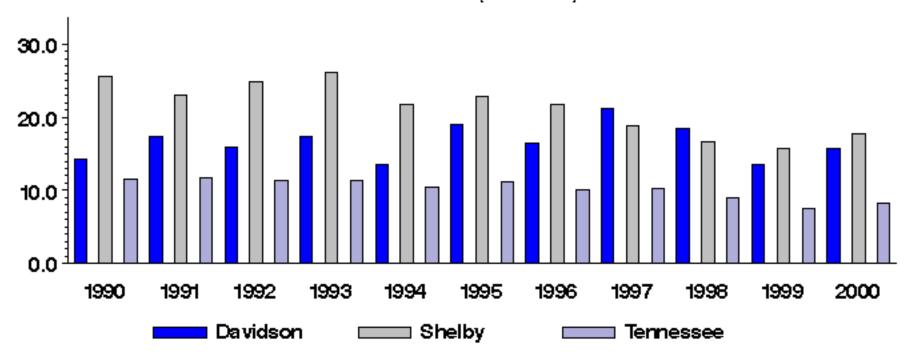
MORTALITY, TENNESSEE

Deaths Per 100,000

Shelby and Davidson, 1990 to 2000

Includes: Race= All, Sex= Both, Ages= < 1-85+

Cause= Assault (Homicide)



1997 Estimation Method

Source: Death Certificate Data, Tennessee Department of Health