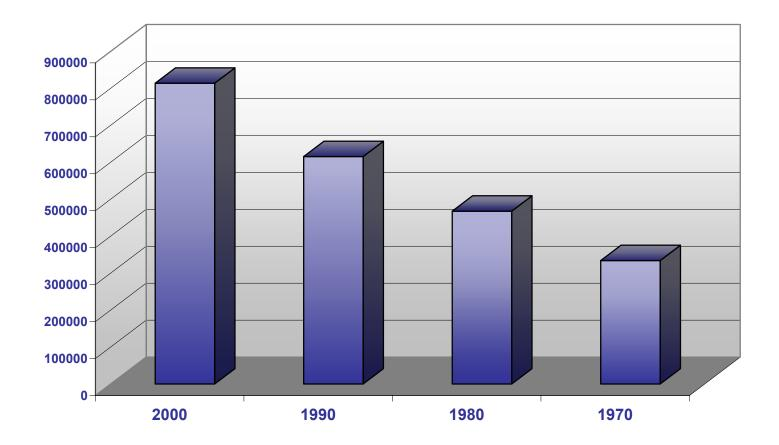
MD Profile

	2000	1990	1980	1970
Total Physicians	813770	615421	467679	334028
Conden				
Gender				
Male	618233	511227	413395	308627
Female	195537	104194	54284	25401
Age				
<35	136704	134872	128506	88413
35-64		385160	275142	208270
	533127			
65>	144930	95389	64031	41321
IMG/USMG				
IMG	196691	131764	97726	57217
USMG	606092	475394	362307	270637
Canadian MG	10717	8263	7658	6174
Professional Activity				
Office based patient care	473431	360995	272014	192439
Hospital based patient care	157032	142875	104526	86096
Other professional activity	166340	111551	91181	55493
	100040	111001	01101	00400
Specialty				
General care primary specialties	274653	213514	170705	134354
Primary care subspecialties	52294	30911	16642	3161
All other specialties	486823	370996	280332	196513
	-00020	010000	200002	100010

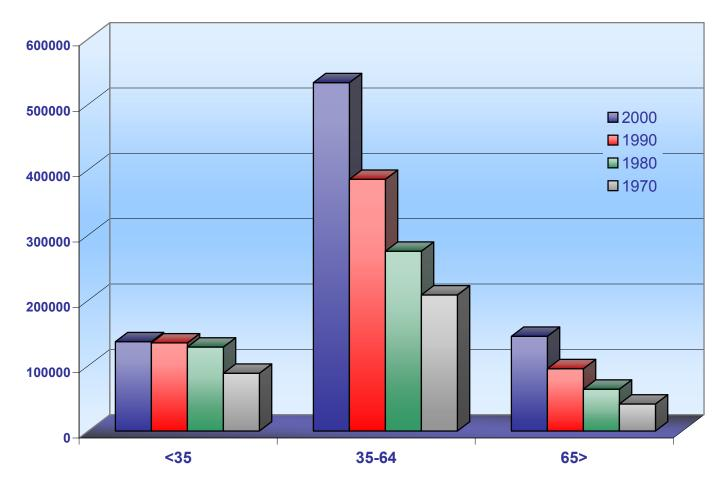
Nonfederal physicians are not employed by the federal government. International medical graduates (IMG) are physicians who attended medical school outside the United States or Canada. US medical graduates (USMG) attend medical school in the United States, and Canada medical school graduates (Canadian MG) attend medical school in Canada. The following specialties were classified as general primary care: family practice, general practice, internal medicine, obstetrics/gynecology, and pediatrics.

Source: American Medical Association Physician Masterfile, Dec 2000. Copyright 2001, American Medical Association.

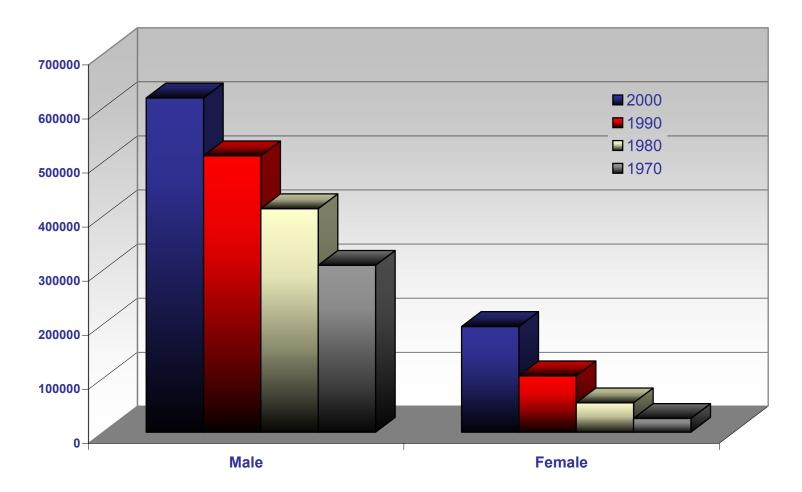
Total Physicians



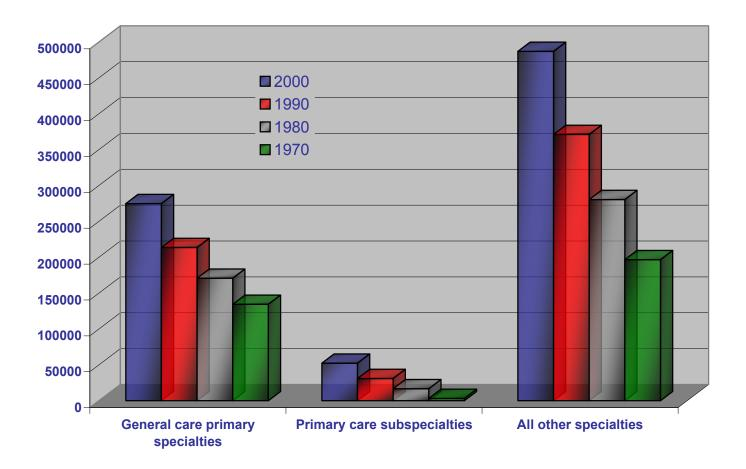
Physicians By Age



Male/Female Physicians



Physician Specialties



Physician Activity

